

2020 Book of Fun

Created by Dani Duck

Doodles & Dreams by Dani Duck

This book is all about having fun while doodling. Feel free to play on any page you wish! If you want to make an apartment building instead of decorating a cake, then feel free!

If you post any of your creations this month be sure to tag it with #doodledreams. I'd love to see what you make (even if it's not based on the prompts in this book). My blog will have more fun things happening in September. Be sure to check it out here: www.daniduck.com/blog.

More info about Doodles & Dreams can be found at:

https://www.daniduck.com/doodles-and-dreams/

30 Comfort Doodle Prompts

Would you like prompts to work on this month instead of a booklet? Here are some prompts for you. All of these things are comfort things for me.

- 1. Quilt
- 2. Warm Drink
- 3. Friends
- 4. Rainbows
- 5. New Haircut
- 6. Magic
- 7. Video Games
- 8. Nature
- 9. Fuzzy Socks
- 10. Flowers
- 11. Art
- 12. Chocolate
- 13. Gardens
- 14. Family
- 15. Cookies

- 16. Music
- 17. Fantasy
- 18. Movie
- 19. Snacks
- 20. Anything LGBTQIA+
- 21. Dreams
- 22. Pie
- 23. Kittens
- 24. Fire
- 25. Pancakes
- 26. Best Book Ever
- 27. Fresh Baked Bread
- 28. Superheroes
- 28. Sweaters
- 30. Your Favorite Comfort

Draw You

Here is the chance to add yourself to this book! Make this character look like you, or how you'd like to look.



Your Favorite Thing

Doodle your favorite thing to draw below. Alternatively can draw whatever you draw best below.



Fill up this empty bowl with something. Don't leave it empty. Also, don't fill it with fruit. It doesn't like fruit.





This kitty is invited to a pool party. This kitty hates the pool. Please draw an outfit for this kitty to wear to the party.







Decorate this pool for the pool party!



Your Characters

Draw the characters from a story you wrote. Alternatively you can draw characters from your favorite story.





Design Time 1

Draw a design starting with the lines below.

It's Cake!

Decorate this cake carefully. It's not going to explode or anything, but still best to be careful.



Pot

This pot needs a plant. Put in a pretty flower, a herb, or a cactus. Whatever you do, please do not put a cute animal in this pot! You have been warned!



Build-A-Robot

This robot needs some help. Add four limbs and a couple eyes. Or add four eyes and a couple limbs. Whatever twists your bolts.



Poodle

Poodle wants to go to the bone store. What will poodle wear? Help poodle get dressed.



The Bone Store

Here is a room for you to fill with bones. Is it a creepy store or fun? You decide!



It's Cake 2!

Here is another cake. You know you want to decorate the cake.



Cone

Here is an ice cream's cone. Better fill it with ice cream before people get suspicious.




Design Time 2


Just relax and draw some non figurative designs for the next couple of days. You can use these lines to get you started.



Animals

Turn these outlines into some cute animals!





Elephant

Elephant is going out to do some garden work. Don't let elephant get distracted with video games.



Garden

Help elephant garden. Does the garden have a path? Does it have flowers or vegetables? It's your choice. Elephant's back porch is below to get you started.

Build-A-Robot 2

Just like the first robot but not as cool.



It's Cake 3

It's a cake. You know what to do!



On Wings of Butter

Just take these beautiful buttery wings and paint them with beautiful colors.



Design Time 3

Here are some lines for you to create an awesome design!



Mouse

Mouse is missing more than just a tail. Help mouse get it together.




On the Scene


When mouse gets where they want to be, things aren't quite as expected. "Cheesus," says mouse. What does this mouse see? Draw it below.



Animals

Turn these outlines into some cute animals!





Cupcake

Just decorate it and be thankful it's not another cake.



Build-A-Bot 3

The workers at the bot factory were really lazy with this bot. They didn't even bother with the head. The workers are me.



It's Cake 4!

Just decorate it, Ok? No complaints.



One Last Cone


Ice cream didn't get enough love in this book, so here is one last cone for you to fill. You can fill it with anything but frozen yogurt.



End Scene

Here is a lovely ending scene in a hilly valley. Make this valley less white.





This book may be used for personal or home use. It may also be used in the classroom. Please do not sell or change any portion of this book.